



WHAT STARTED AS A DREAM

was built with dedication and one goal in mind, to set a new standard for the mowing industry. Robert Foster, creator of the Spartan Mower and successful entrepreneur, has had a passion for mowers ever since he was a young boy. Over the years, that passion has developed into one of the fastest growing mower companies in history. The importance of every detail is evident from its ergonomic design to the quality of the cut. The machine not only looks good, but it handles like a dream. It's built with heavy duty American steel and is manufactured at our headquarters located in Batesville, Arkansas. We believe you will be blown away by the commercial grade features offering performance and durability at an incredible value.

For the past six years, we've been relentlessly pursuing the perfect machine. To be honest, it hasn't been easy. We've had to learn from our mistakes and continually improve. Our rapid growth has given us the opportunity to expand our facility, and now we are able to build the mower we've always wanted. I'm excited to show the world ALL the Spartan Advantages that set us apart from and above the competition.

















REAR RADIAL TIRES

It all starts with traction. Exclusive Radial Tires for better traction and softer ride are on all RZ-HD models and up. Challenge our ride against others out there and you'll feel it for yourself. *RZ-Pro, RZ, and RZ-C not included. RT-HD and above come standard with front radials.





HD FUSION WELDED FRAMES

Our frames on all RT and SRT models are constructed from the same tubing as our frames on our 65 mph Intimidator UTVs. Spartan Mowers are built tough, there's no doubt about it!

7 GAUGE STEEL DECKS

All Spartan Mowers have a deck fabricated from 7 gauge steel, not just the top end models. Check out the competition and see the difference for yourself.

No light duty decks here!





7 // SPARTAN MOWERS -

RECEIVER HITCH

All RT and SRT models come equipped with a built-in 2" receiver hitch. Just think about all the possibilites.

VIBRATION CONTROLLED DECK

Vibration controlled deck system with a one-piece idler pulley and shock absorber takes away belt whip and reduces vibration. The soft start electronic control pulses electricity to the electric clutch at engagement to increase clutch and belt life.



KEY PAD

Our key pad allows you to personalize your code to start the mower. It also has a push button switch for accessories like lights, electric chute, etc. *The screen s*hows engine hours, PTO clutch hours, when to change your oil and light indicators for diagnostics. It's your mower's personal assistant!

*Standard on **ALL Models**



HYDRAULIC DRIVE

All models from RZ-HD and up have Parker Hydraulic Drives (no gear reduction) for smoother, trouble-free operation. That's up to 25% more efficient than gear reduction hydros. Who doesn't love being more efficient?!

FOLDING ROPS

ROPS (Roll Over Protection) standard on all RZ-HD, RT and SRT 2021 models for operator protection. Fold down to clear enclosed trailers.





TUFF-TORQ

Our RZ-C, RZ and RZ-Pro models have servicable Tuff-Torq transmissions that offer added power and reliability.

CHARGE PUMPS ON EVERY MODEL RZ & UP

Precharge pumps on every model RZ and up for 2021 makes every hydrostatic drive smoother for precision control by eliminating pump cavitation.





PARKING BRAKE PEDALS

Foot controlled on and off parking brake so both hands can be on control sticks. Another great feature that helps keep you in control. Test drive and see what you think for yourself.

*Standard on ALL Models

HILLSIDE / TRACTION

Spartan Mowers has engineered superior technology that combines perfect balance with superb incline control for a smoother, safer ride. Take it on an incline and feel the difference! *Industry standard does not recommend mowing on inclines over 15 degrees.





SPRING SUSPENSION

SRT models have rear traction enhancing custom Winimac® spring suspension for better grip and smoother ride. It allows radial tires to follow every little undulation in the riding surface. In other words, the springs allow the wheels to follow the contour of the turf.

*All Advantages Listed Apply to 2021 Models

SPARTAN MOWERS // 8



ADJUSTABLE SEAT ON ALL RT-HD & SRT MODELS

Exclusive Spartan Mower seats offer supreme comfort for an 'all day ride.' A 3" adjustable seat made with Dymetrol® material, coupled with adjustable TecsPaks® elastomers under the seat platform offers a ride that's above industry standard. We don't compromise on comfort.

*Upgrade Available on Other Models

FOUR AG BEARINGS

All RT-HD and above models have four ag bearings in each spindle along with a 11/4" shaft for rock solid blade stability and longer life.



STRESS PADS

Stress relief pads are standard on all XD models and available as an accessory for the entire line. For those of you who mow hours at a time, try our stress pads out for yourself. Your shoulders and neck will thank you! Did we mention we don't compromise on comfort?!

LED LIGHT KITS

Customized Spartan LED headlights are standard on XD and available plug and play for all models. Mounted directly to the front of the mower, it's great for finishing your last three rows at dusk and lighting your way into your trailer or shed.



*Broad Beam & Split Beam LED Light Kits Available



U.S.A.

Did you know that we are manufactured in the U.S.A.? Made with American steel, engines, hydro drives, custom seats, control panel, idler, pullies... the list goes on.

ON-THE-GO HEIGHT ADJUSTMENT DIAL

Deck height adjustments may be made on-the-go for all 2021 models by depressing shock assisted pedal, dialing numbered level, and releasing pedal.





12V OUTLET

Not only a place for your phone, but a way to charge it or to power other 12V items. *RZ models - storage pocket not included

ADJUSTABLE ARMS

9 // SPARTAN MOWERS -

Adjustable steering arms come standard on all RT and SRT models and can be installed on **ALL models**.



*All Advantages Listed Apply to 2021 Models

ENHANCED XTF DECK SYSTEM

Xtreme Turf Flow (XTF) decks have been redesigned and enhanced to meet the spring, summer, and fall mowing conditions everywhere. This enhanced deck system comes standard on *ALL models* 42" to 72".





EZ DEBRIS REMOVAL

Belt covers are open around the perimeter to permit EZ blowing out of accumulated debris to help keep your machine cleaner after use.
*Standard on ALL Models

VANGUARD® QUIET RIDE EXHAUST

RT-HD, SRT-HD, and SRT-XD have a new Quiet Ride high-end insulated exhaust system. Check these out on all Big Block Vanguard® models.





SOLID ANTI-SCALP WHEELS

Most competitive anti-scalp wheels are hollow (like an egg shell).
Spartan's are solid and greasable.

HIGH QUALITY PARTS

The same mower pulleys, idlers, shock controls, soft start key pads, belts, spindle bearings, and many other parts used on \$10,000 full commercial models are also used all the way down to the lowest priced residential Spartan models. This includes our sturdy 7 gauge steel decks!

*Standard on ALL Models





ANTI-SLIP MAT

All models are equipped with a rubber anti-slip foot mat. These mats help reduce vibration from the transmission to the operator's feet.

*Standard on ALL Models

RESILIANT BUSHINGS

Special resiliant bushings on the mower stabilizing arms reduce the shock and damage to the mower if it hits curbs, stumps, or other debris.







DESIGN & STYLE

Our passion for muscle cars from the late 60's has fueled the design of the Spartan Mowers. The wide tires and sleek style give it an image all its own.

SPARTAN MOWERS // 10



RUGGED POWER AND HIGH OPERATING EFFICIENCY

The heart of the HT Series Integrated Hydrostatic Transmission is the world class Parker Torqmotor married to a high performance Parker variable displacement pump. Parker Torqmotors and pumps have earned a worldwide reputation as a gold standard in hydraulic power transmission. Parker drive systems have been propelling the turf industry

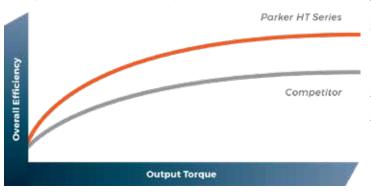


since the introduction of zero turn radius mowers, demonstrating market leading durability and efficiency. Laboratory tests show the HT Series transmissions achieve up to a 25% efficiency gain over competing power systems. Spartan's partnership with Parker has been crucial to our success in offering a more efficient machine.

MORE POWER TO THE DECK

More Power to the Deck

Better overall efficienty means more horsepower to the deck. This translates to a fast, high quality cut, whether the turf is easy or tough, or the terrain is flat or hilly.



But, if it's your money you're spending on fuel, you should strongly consider the potential fuel savings that come with a machine powered by Parker's HT Series Transmission.

HT Series Transmissions provide more power to the deck for faster, high quality cuts in tough terrain. The HT Series puts more torque and more power on the ground. HT Series Transmissions need less energy to propel a machine, leaving more power for work.

NO GEAR BOX

Gearboxes rob power from the machine and are a source of fluid contamination. Eliminating the gearbox means:

- Higher starting torque
- Higher efficiency
- · Smooth, quiet operation
- Fewer internal moving parts
- No gear wear or debris in hydraulic fluid



netitive nower

Lab tests suggest 25%

fuel savings over comparable competitive power systems. Parker fuel consumption lab tests of two identical machines, one with HT Series transmissions, the other a stock machine with a competitive drive system, revealed that the HT Series outfitted machine ran 25% longer under the same loading conditions. Of course, in real life in the grass, experience will vary.

*When used with approved hydraulic fluid.

High operating efficiency pays off with less heat and more power available to do work.

Less heat into the fluid means a cooler running transmission, which extends fluid life. When using Parker engineered hydraulic fluid in the HT Series, the fluid change interval can be as long as 1000 hours*, significantly greater than the competition. Direct porting between the pump and motor yields greatly enhanced operating efficiency. Cooler operating design means less heat into the hydraulic oil, which translates into less maintenance and lower downtime.

Wasted Energy = Heat

Higher efficiency means lower fluid temperature and cooler operation.



Kawasaki — ENGINES —

FX1000V-EFI

THE MOST POWERFUL EFI ENGINE YET FOR HIGHER PRODUCTIVITY AND BUSINESS-BUILDING POTENTIAL.

Kawasaki EFI fuel management continually adjusts power to load, keeping blade tip speed constant and ground speed steady. With optimum cutting speed through tough conditions, you'll get more done in less time - and do it with maximum fuel economy.

- // 90° V-Twin
- // Integrated Electronic Throttle Control
- #9 Pressurized Lubrication System
- # Electronic Ignition with Variable Spark Timing
- // Sequential Multi-Port Fuel Injection
- // Compact Electronic Control Unit
- // Proven Open-Loop Design
- # Electronic Elevation Compensation
- // Cast-Iron Cylinder Liners
- // Uniquely Styled Rain Cap
- // Hexagon-Shaped Debris Screen Cover
- # Highest SAE Certified Horsepower in the Industry
- # High-Pressure Fuel Injection Technology with Electronic Fuel Pump
- # Industry-Exclusive Magnetic Clean-Out Port Covers, Makes for Easy Maintenance



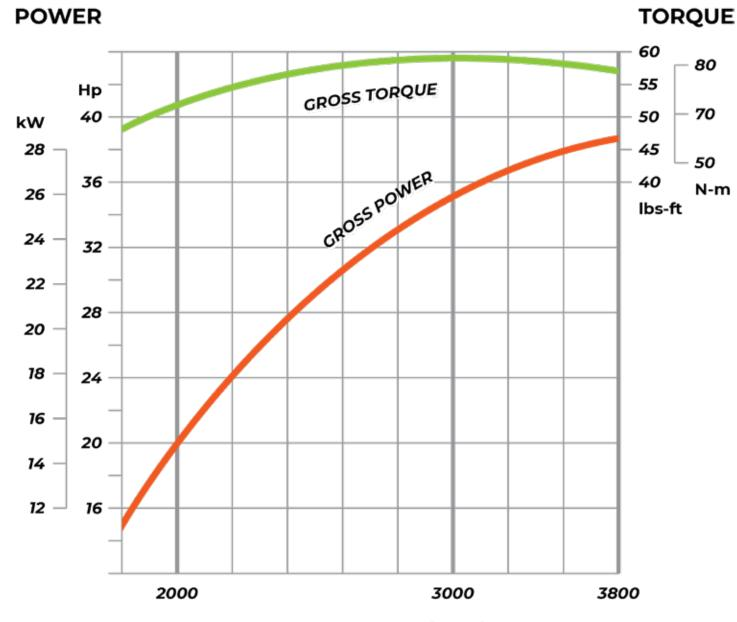
ENGINE SPECIFICATIONS

Displacement - 999cc (61.- cu in) **Oil Capacity with Filter** - 2.2 U.S. qt (2.1 liters)

Number Of Cylinders - 2 **Maximum Power** - 38.5 hp (28.7 kW) at 3,600 rpm

Bore x Stroke - 3.51 x 3.15 in (89.15 x 80 mm) **Maximum Torque** - 57.8 lbs-ft (78.4 N-m) at 3,200 rpm

Compression Ration - 8.4:7 Dry Weight (Without Muffler) - 153.7 lbs (69.7 kgs)



ENGINE SPEED (rpm)

ENHANCED XTF DECK SYSTEM

The new Enhanced Xtreme Turf Flow Deck System was designed with added suction to mow all types of grass. The rounded front baffling follows the contour of the blades. We've also added a wiper to help deflect the grass out to prevent it from circling back into the chamber.


The new deck is designed with a bent lip at the back that adds strength and prevents hang ups. It also includes Solid Anti-Scalping Wheels with greased zerks. All Spartans are equipped with a commercial grade 7 gauge deck.

Pictured from Top Left to Bottom Right:

Vibration Control Deck System Shock, 4 ag Bearing Spindle on HD & XD Models, Front Baffle, XTF Wiper, Pulley Cover, and Anti-Scalping Wheels













7 GAUGE STEEL

All Spartan Mowers have a deck fabricated from 7 gauge steel, not just the top end models. No light duty decks here!

SOLID ANTI-SCALP WHEELS

All Spartan Mowers come equipped with solid, greasable anti-scalp wheels.

SEALED ALUMINUM SPINDLES

Using sealed aluminum spindles allows for cooler operating bearings. All XD and HD models come standard with 4 ag bearings per spindle.

PRECISION BAFFLES

Precision baffle location in tandem with deck height contributes to a perfect cut every time.

STANDARD RUBBER CHUTE

The Spartan rubber chute helps prevent debarking of trees and marking or damaging anything the deck might come in contact with.

VIBRATION CONTROLLED DECK SYSTEM SHOCK

Vibration controlled deck system with a one-piece idler pulley and shock absorber takes away belt whip and reduces vibration.





SMART RIDE TECHNOLOGY - 5 LAYERS OF COMFORT



Front and Rear Radial Tires

Maximum traction while also providing a softer and smoother ride with its construction. Allows lower air pressure to be used.



Rear Suspension with Springs

Custom Winamac Coil Springs allow up and down deflection and slight side-to-side movement of tire tread to increase traction while also providing a softer ride by allowing the rear traction tire to follow the contour of the turf.



TecsPak® Under Seat are Adjustable for Weight

TecsPak® under the seat are easily adjustable for 100-300lb operator weight to provide a smoother ride. This highly engineered elastomeric product absorbs more energy per unit of weight and volume than other models.



360 Degree Seat Plate to Dampen Shock From All Directions

Three neoprene mounting points absorb shock from 360 degrees.



Ultra-Premium Dymetrol® Adjustable 3" Travel Seat

Dial on front of seat is easily adjustable for operator's weight. The high performance Dymetrol® fabric works like a spring and is comfortable, light weight, and durable.



PARKER HTG 16CC Transmissions

BIGGEST - BADDEST - BEST

The biggest Vanguard® 896cc and 993cc, 125 lb engines, along with the two 66 lb Parker HTG-16cc extreme duty transmissions and the five layers of Smart Ride Technology comfort put the SRT-XD at the top of the food chain for COMMERCIAL quality mowers.

STANDARD SRT-XD ADVANTAGES

- # Front & Rear Radial Tires
- // Rear Spring Suspension
- // TecsPak® Underseat
- #360 Degree Seat Plate
- // LED Light Kit
- // Aluminum Wheels
- // Big Block Engines
- # 4 Bearing Spindles
- // Adjustable Steering Arms
- #6" Deep Deck
- // 13 mph Top Speed
- // 18,500 FPM Blade Tip Speed

| ENGINE | DECK SIZE | HORSEPOWER |
|--|-----------|------------|
| Vanguard® Big Block 896cc | 54" | 28 hp |
| Vanguard® Big Block 896cc | 61" | 28 hp |
| Kawasaki FX1000V 999cc | 61" | 35 hp |
| Kawasaki FX1000V 999cc | 72" | 35 hp |
| Kawasaki FX1000V EFI 999cc | 61" | 38.5 hp |
| Kawasaki FX1000V EFI 999cc | 72" | 38.5 hp |
| Vanguard® Big Block EFI 993cc | 61" | 37 hp |
| Vanguard® Big Block EFI 993cc | 72" | 37 hp |
| Vanguard® Big Block EFI w/ Oil Guard 993cc | 61" | 37 hp |
| Vanguard® Big Block EFI w/ Oil Guard 993cc | 72" | 37 hp |



KAWASAKI FX1000V EFI 38.5 HP

Kawasaki EFI fuel management continually adjusts power to load, keeping blade tip speed constant and ground speed steady. With optimum cutting speed through tough conditions, you'll get more done in less time and do it with maximum fuel economy.




VANGUARD® W/OIL GUARD 37 HP

Increasing the oil change interval 5x from 100 hours to 500 hours means less time spent changing the oil and more time cutting.



PARKER HTG 16CC DRIVE

The Parker HTG 16cc pump, which is largest in the product line, and motor combination provide unparalleled power.



STRESS PADS

For those of you who mow hours at a time, try our stress pads out for yourself. Your shoulder and neck will thank you! Did we mention we don't compromise on comfort?



ADJUSTABLE SEAT DIAL

We don't compromise on comfort. The 360° Floating Seat System, combined with the independent rear suspension will literally have you feeling like you are floating on air.



INDEPENDANT ADJUSTABLE FRONT WHEEL ASSEMBLIES

Each front wheel can be equipped with two adjustable shocks for superior ride and comfort.

*Upgrade Available

2 Year Unlimited Hour Commercial - 3 Year Residential. Lifetime Warranty on Leading Edge of Deck. *See dealer for complete warranty details.

PARKER HTJ 12CC Transmissions

COMMERCIAL QUALITY FRONT TO BACK

SRT-HD's five layers of Smart Ride Technology comfort, plus a variety of engine and transmission options get the commercial jobs done for less.

STANDARD SRT-HD ADVANTAGES

- # Front & Rear Radial Tires
- # Rear Spring Suspension
- // TecsPak® Underseat
- // 360 Degree Seat Plate
- // LED Light Kit
- // Aluminum Wheels
- // 3" Adjustable Seat
- # 4 Bearing Spindles
- // Adjustable Steering Arms
- #6" Deep Deck
- // 11 mph Top Speed
- // 18,500 FPM Blade Tip Speed

| ENGINE | DECK SIZE | HORSEPOWER |
|----------------------------|-----------|------------|
| Vanguard® 896cc | 54" | 28 hp |
| Vanguard® 896cc | 61" | 28 hp |
| Kawasaki FT730V EFI 726cc | 54" | 26 hp |
| Kawasaki FT730V EFI 726cc | 61" | 26 hp |
| Kawasaki FX1000V EFI 999cc | 54" | 38.5 hp |
| Kawasaki FX1000V EFI 999cc | 61" | 38.5 hp |
| Kawasaki FX1000V EFI 999cc | 72" | 38.5 hp |



VANGUARD® 28 HP

125 lb Big Block engine designed to handle the most challenging applications with dependable engine power, performance and reliability.



KAWASAKI FX1000V EFI 38.5 HP

Kawasaki EFI fuel management continually adjusts power to load, keeping blade tip speed constant and ground speed steady. With optimum cutting speed through tough conditions, you'll get more done in less time and do it with maximum fuel economy.



ADJUSTABLE STEERING ARMS

New and improved adjustable steering arms for all shapes and sizes of operators. *Available on SRT and RT models.





HYDRAULIC DRIVE 12CC

Keep your ride smooth and trouble-free with Parker all Hyraulic drives (no gear reduction and up to 25% more efficient than gear reduction hydros). Who doesn't love being more efficient?



ENHANCED XTF DECK SYSTEM

Xtreme Turf Flow (XTF) decks have been redesigned and enhanced to meet the spring, summer, and fall mowing conditions in 48 states. This enhanced deck system comes standard on ALL models 42" to 72".



FOUR AG BEARINGS

All HD (Heavy Duty) and XD (Extreme Duty) models have four ag bearings in each spindle along with a 11/4" shaft for rock solid blade stability and longer life.

2 Year Unlimited Hour Commercial - 3 Year Residential. Lifetime Warranty on Leading Edge of Deck. *See dealer for complete warranty details.

PARKER HTE 10CC Transmissions

BEST RIDE - BEST TRACTION - UNBELIEVABLE PRICE

The SRT-Pro offers 5-layered Smart Ride Technology with lighter duty cycle engines and transmissions for the discriminating homeowner or lighter duty commercial user.

STANDARD SRT-PRO ADVANTAGES

// Front & Rear Radial Tires

// Rear Spring Suspension

// TecsPak® Underseat

// 360 Degree Seat Plate

// 3" Adjustable Seat

4 Bearing Spindles

// Adjustable Steering Arms

#6" Deep Deck

#9 mph Top Speed

// 18,500 FPM Blade Tip Speed

| ENGINE | DECK SIZE | HORSEPOWER |
|--------------------------------------|-----------|------------|
| Briggs (Oil Cooler) Commercial 810cc | 54" | 27 hp |
| Briggs (Oil Cooler) Commercial 810cc | 61" | 27 hp |
| Kawasaki FT730V 726cc | 54" | 24 hp |
| Kawasaki FT730V 726cc | 61" | 24 hp |



SPRING SUSPENSION

SRT models have rear traction enhancing custom Winimac® spring suspension for better grip and smoother ride. It allows radial tires to follow every little undulation in the riding surface. In other words, the springs allow the wheels to follow the contour of the turf.



FRONT & REAR RADIAL TIRES

It all starts with traction. Exclusive Radial Tires for better traction and softer ride are on all RZ-Pro models and up. Challenge our ride against others out there and you'll feel it for yourself.

*RZ Base model not included. RT-HD and above come standard with front radials.



KEY PAD

Our key pad allows you to personalize your code to start the mower. It also has a push button switch for accessories like lights, electric chute, etc. The screen shows engine hours, PTO drive hours, when to change your oil and light indicators for diagnostics. It's your mower's personal assistant! *Standard on ALL Models



BRIGGS COMMERCIAL 27 HP

810cc powerhouse with oil cooler and multi stage air filtration system designed for high debris applications to endure extended use in extreme conditions.



IT THESE

KAWASAKI FT730V 24 HP

All Spartan Mowers are equipped with multiple unique advantages. These are just a few available on this mower. See pages 7-10 to learn more.

With 39.6 lbs-ft of torque, built to handle heavy loads. The Vortical air filtration system muscles out grass and debris while large, easy-to-access integrated clean-out ports amp up your efficiency and keep you cutting.



ADJUSTABLE SEAT

Exclusive Spartan Mower seats offer supreme comfort for an 'all day ride.' A 3" adjustable seat made with Dymetrol® material, coupled with adjustable TecsPaks® elastomers under the seat platform offers a ride that's above industry standard. We don't compromise on comfort.

3 Year Residential. Lifetime Warranty on Leading Edge of Deck. *See dealer for complete warranty details.



THE BEST VALUE COMMERCIAL **MOWER IN 14 VARIATIONS**

Although the RT-HD is of conventional design with no rear suspension it possesses as standard equipment four of the five layers: Radial Tires, TecsPak® adjustments from 100-300 pounds, 360-degree Seat Platform, and Dial Adjustable Seat. Three mower widths and five engine options make this our most versatile commercial mower.

STANDARD RT-HD ADVANTAGES

- // Front & Rear Radial Tires
- // TecsPak® Underseat
- // 360 Degree Seat Plate
- // LED Light Kit
- #3" Adjustable Seat
- # 4 Bearing Spindles
- // Adjustable Steering Arms
- #6" Deep Deck
- // 11 mph Top Speed
- // 18,500 FPM Blade Tip Speed



Ultra-Premium Dymetrol® Adjustable 3" Travel Seat

The high performance Dymetrol® fabric works like a spring and is comfortable, light weight, and durable.

| ENGINE | DECK SIZE | HORSEPOWER |
|--|-----------|------------|
| Vanguard® 810cc | 54" | 24 hp |
| Vanguard® 810cc | 61" | 26 hp |
| Kawasaki FX801V 852cc | 54" | 25.5 hp |
| Kawasaki FX801V 852cc | 61" | 25.5 hp |
| Kawasaki FX801V 852cc | 72" | 25.5 hp |
| Vanguard® Big Block 896cc | 54" | 32 hp |
| Vanguard® Big Block 896cc | 61" | 32 hp |
| Vanguard® Big Block 896cc | 72" | 32 hp |
| Kawasaki FX1000V EFI 999cc | 54" | 38.5 hp |
| Kawasaki FX1000V EFI 999cc | 61" | 38.5 hp |
| Kawasaki FX1000V EFI 999cc | 72" | 38.5 hp |
| Vanguard® Big Block EFI w/ Oil Guard 993cc | 54" | 37 hp |
| Vanguard® Big Block EFI w/ Oil Guard 993cc | 61" | 37 hp |
| Vanguard® Big Block EFI w/ Oil Guard 993cc | 72" | 37 hp |
| | | |



vers are equipped with multiple unique advantages. These are just a few a



KAWASAKI FX1000V EFI 38.5 HP

EFI fuel management continually adjusts power to load, keeping blade tip speed constant and ground speed steady. With optimum cutting speed through tough conditions, you'll get more done in less time and do it with maximum fuel economy.



VANGUARD® W/ OIL GUARD 37 HP

Increasing the oil change interval 5x from 100 hours to 500 hours means less time spent changing the oil and more time cutting.



FOUR AG BEARINGS

All HD (Heavy Duty) and XD (Extreme Duty) models have four ag bearings in each spindle along with a 11/4" shaft for rock solid blade stability and longer life.

PARKER HTE 10CC Transmissions & 360 Floating Seat

MORE BANG FOR YOUR BUCK

Full-sized mower at a mid-sized price. It's no wonder RT-Pro has become one of Spartan's biggest selling series. Parker all hydraulic transmissions, Briggs and Kawasaki engines, huge 24" radial traction tires, folding ROPS. The RT-Pro is packed with way more advantages than any other competitor!

STANDARD RT-PRO ADVANTAGES

#24" Rear Radial Drive Tires

// 360 Degree Seat Plate

// Comfortable Seat

#2 Bearing Spindles

// Adjustable Steering Arms

#6" Deep Deck

// 9 mph Top Speed

18,500 FPM Blade Tip Speed

| ENGINE | DECK SIZE | HORSEPOWER |
|--------------------------------------|-----------|------------|
| Briggs (Oil Cooler) Commercial 810cc | 54" | 27 hp |
| Briggs (Oil Cooler) Commercial 810cc | 61" | 27 hp |
| Kohler Confidant 747cc | 54" | 25 hp |
| Kohler Confidant 747cc | 61" | 25 hp |
| Kawasaki FT730V 726cc | 54" | 24 hp |
| Kawasaki FT730V 726cc | 61" | 24 hp |



BRIGGS COMMERCIAL 27 HP

810cc powerhouse with oil cooler and multi stage air filtration system designed for high debris applications to endure extended use in extreme conditions.



KAWASAKI FT730V 24 HP

With 39.6 lbs-ft of torque, built to handle heavy loads. The Vortical air filtration system muscles out grass and debris while large, easy-to-access integrated clean-out ports amp up your efficiency and keep you cutting.



PARKING BRAKE PEDALS

Foot-controlled on and off parking brake so both hands can be on control sticks. Another great feature that helps keep you in control.

Test drive and see what you think for yourself.

*Standard on ALL Models



"All Spartan Mowers are equipped with multiple unique advantages. These are just a few available on this mower. See pages 7-10 to learn more



ENHANCED XTF DECK SYSTEM

Xtreme Turf Flow (XTF) decks have been redesigned and enhanced to meet the spring, summer, and fall mowing conditions in 48 states. This enhanced deck system comes standard on ALL models 42" to 72".



CHANGE-ON-THE-GO

RZ-HD, RT, and SRT deck height adjustments may be made on-the-go by depressing shock assisted pedal, dialing numbered level, and releasing pedal.



360 DEGREE SEAT PLATE

Three neoprene mounting points absorb shock from 360 degrees.

3 Year Residential. Lifetime Warranty on Leading Edge of Deck. *See dealer for complete warranty details.

PARKER HTE 10CC Transmissions, Rear Radial Tires, & Folding ROPS

COMMERCIAL FEATURES IN A COMPACT PACKAGE

The RZ-HD is patterned after the big guys with 5" deep 7 gauge XTF decks, ROPS, 22" rear radials, Parker hydraulic transmissions, and Spartan signature styling. Everyone loves the looks and performance.

STANDARD RZ-HD ADVANTAGES

22" Rear Radial Drive Tires

// 5" Deep Deck

#9 mph Top Speed

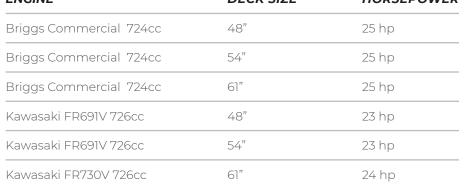
#7 Gauge Decks

// Folding ROPS

#9.5 gal Fuel Tank

// 18,500 FPM Blade Tip Speed

| ENGINE | DECK SIZE | HORSEPOWER |
|-------------------------|-----------|------------|
| Briggs Commercial 724cc | 48" | 25 hp |
| Briggs Commercial 724cc | 54" | 25 hp |
| Briggs Commercial 724cc | 61" | 25 hp |
| Kawasaki FR691V 726cc | 48" | 23 hp |
| Kawasaki FR691V 726cc | 54" | 23 hp |
| Kawasaki FR730V 726cc | 61" | 24 hp |





7 GAUGE STEEL DECK

Starting with our 2020 models, all Spartan Mowers have a deck fabricated from 7 gauge steel, not just the top end models. Check out the competition and see the difference for yourself. No light duty decks here!



FOLDING ROPS

RZ-HD and up models all come standard with folding ROPS. This alllows loading in low enclosed trailers.



PARKING BRAKE PEDALS

Foot-controlled on and off parking brake so both hands can be on control sticks. Another great feature that helps keep you in control. Test drive and see what you think for yourself. *Standard on ALL Models



USPAKITANY

BRIGGS 25 HP

5 Step debris management system and full pressure lubrication with spin-on oil filter for extended durability under heavy conditions.



KAWASAKI 24 HP FR730V

Professional grade power and smoothness with rotating grass screen and electronic ignition.



22" REAR RADIAL DRIVE TIRES

These tires offer better ride with more compression ability on 10" rims.

3 Year Residential. Lifetime Warranty on Leading Edge of Deck. *See dealer for complete warranty details.

SPARTANMOWERS.COM SPARTANMOWERS.COM



BIG LOOK - SMALL PRICE

RZ-PRO uses a new Tuff Torq 450 transmission with steel gears, a 10cc pump, charge pump, and serviceable filter. It also has an exclusive seat shock producing a smoother ride at a dramatically reduced price. High-end 22" Carlisle Turf Armor bias ply tires improve traction both on level ground and on inclines. This unit also comes standard with the LED light kit.

| ENGINE | DECK SIZE | HORSEPOWER |
|-------------------------|-----------|------------|
| Briggs Commercial 724cc | 54" | 25 hp |
| Briggs Commercial 724cc | 61" | 25 hp |
| Kawasaki FR691 726cc | 54" | 23 hp |
| Kawasaki FR730 726cc | 61" | 24 hp |

ed with multiple unique advantages. These are just a few available on this mower. See pages 7-10 to learn more



OPERATOR CONSOLE

Operator seat is surrounded by the stylish fuel tank with integrated cup holder and easy to read fuel gauge, as well as new deck height adjustment dial for easy deck height changes.



SHOCK ASSISTED SEAT ASSEMBLY

Easily adjust from 100 - 300 lb for operator comfort. Test drive and experience the difference.



ENHANCED XTF DECK SYSTEM

Xtreme Turf Flow (XTF) decks have been redesigned and enhanced to meet the spring, summer, and fall mowing conditions in 48 states. This enhanced deck system comes standard on ALL models 42" to 72".

TUFF TORQ 400

w/ Charge Pump & 22" Carlisle Turf Armor Tires



POUND FOR POUND, THERE'S NOTHING IN THE INDUSTRY THAT COMPARES

Tuff Torq 400 with steel gears and charge pumps, 22" Carlisle Turf Armor bias ply tires plus these commercial components: 7 gauge XTF deck, ag bearings, belts, blades, idlers, pulleys, electric clutches, rubber floor mats, injection molded belt covers, solid anti-scalp wheels and keypad. Compare the weight of this machine to the competition. The RZ has the most commercial DNA for a residential price, period. The ALL NEW 61" 826 lb, 5' mower offers the best value per pound in the industry.

| ENGINE | DECK SIZE | HORSEPOWER |
|-------------------------|-----------|------------|
| Briggs Commercial 724cc | 48" | 25 hp |
| Briggs Commercial 724cc | 54" | 25 hp |
| Kawasaki FR691 726cc | 48" | 23 hp |
| Kawasaki FR691 726cc | 54" | 23 hp |
| Kawasaki FR730 724cc | 61" | 24 hp |

All Spartan Mowers are equipped with multiple unique advantages. These are just a few available on this mower. See pages 7-10 to learn more.



7 GAUGE STEEL DECK

Starting with our 2020 models, all Spartan Mowers have a deck fabricated from 7 gauge steel, not just the top end models. Check out the competition and see the difference for yourself. No light duty decks here!



22" BIAS PLY TIRES

Spartan exclusive tread design for improved traction both on level ground and on inclines.



ON-THE-GO HEIGHT ADJUSTMENT DIAL

RZ-Pro, RZ, and RZ-C deck height adjustments may be made on-the-go by depressing shock assisted pedal, dialing numbered level, and releasing pedal.






COMPACT SOLUTION WITH THE SAME RESULTS

With the same fusion welded tube frame as our bigger zero turns, this compact version has the same durability with a lower starting price. It's 4" deep deck, allows it to maneuver easily in tight places.

STANDARD RZ-C ADVANTAGES

- #4" Deep Deck
- #5 gal Fuel Tank
- // 18,500 FPM Blade Tip Speed
- // Commercial Quality Parts
- # Exclusive Carlisle Turf Armor Bias Ply Tread Design

| ENGINE | DECK SIZE | HORSEPOWER |
|-------------------------|-----------|------------|
| Briggs Commercial 724cc | 42" | 25 hp |
| Briggs Commercial 724cc | 54" | 25 hp |
| Kawasaki FR651 726cc | 42" | 21.5 hp |
| Kawasaki FR691 726cc | 54" | 23 hp |





5GAL FUEL TANK

The sleek designed tank holds plenty of fuel for multiple small lot cuttings.



42" DECK

Compact blade, 7-guage, 4" deep deck will fit through gates, shed doors and onto smaller trailers.



54" DECK

Full 4", 7-guage deck with triple blades, cuts your grass like a dream and your mowing time in half.





KEY PAD

Our key pad allows you to personalize your code to start the mower, has a push button switch for accessories, and the screen shows engine hours, PTO drive hours, when to change your oil and light indicators for diagnostics.



ON-THE-GO HEIGHT ADJUSTMENT DIAL

RZ-Pro, RZ, and RZ-C deck height adjustments may be made on-the-go by depressing shock assisted pedal, dialing numbered level, and releasing pedal.



HIGH QUALITY PARTS

The same mower pulleys, idlers, shock controls, soft start key pads, spindle bearings, and many other parts used on full commercial models are also used all the way down to the lowest priced residential Spartan models.

MOWER SPECIFICATIONS

Visit SpartanMowers.com for more product specifications and information.



| COMMERCIAL AND LARGE LAND OWNERS | SRT-XD | SRT-HD | SRT-Pro | RT-HD | RT-Pro | RESIDENTIAL AND PART TIME CUTTERS | RZ-HD | RZ-Pro | RZ | RZ-C |
|---|----------|----------|----------|----------|----------|---|----------|----------|----------|----------|
| LENGTH - 86" | ~ | ~ | ~ | ~ | ~ | LENGTH - 82" | ~ | ~ | ✓ | ✓ |
| HEIGHT - ROPS Down 54" | ~ | ~ | ~ | ~ | ✓ | HEIGHT - No ROPS 44" | | ~ | ~ | ~ |
| ROPS Up 75" | ~ | * | ~ | ~ | ~ | With Folding ROPS 75" | ~ | • | • | • |
| 1.01 3 09 73 | • | • | | • | • | With Folding Not 3 73 | • | | | |
| DECK WIDTH - 55.5" CUT WIDTH - 54" | ~ | ~ | ~ | ~ | ~ | DECK WIDTH - 43.5" CUT WIDTH - 42" | | | | ~ |
| 62.5" 61" | ~ | ~ | ~ | ~ | ~ | 49.5" 48" | ✓ | | ~ | |
| 73.5" 72" | ~ | ✓ | | ~ | | 55.5" 54" | ✓ | ✓ | ~ | ✓ |
| | | | | | | 62.5" 61" | ✓ | ✓ | ✓ | |
| FUEL CAPACITY - 9.5 gal | ~ | ✓ | ~ | ~ | ✓ | | | | | |
| | | | | | | FUEL CAPACITY - 5 gal | | ✓ | ~ | ✓ |
| TOP SPEED - 9 mph | | | ~ | | ✓ | 9.5 gal | ✓ | | | |
| 11 mph | | ~ | | ~ | | | | | | |
| 13 mph | ~ | | | | | TOP SPEED - 8 mph | | | | ✓ |
| | | | | | | 9 mph | ~ | ✓ | ~ | |
| DECK DEPTH - 6" Deep - 1.5" to 5.5" Cut Height | ~ | ✓ | ~ | ~ | ✓ | | | | | |
| | | | | | | DECK DEPTH - 5" Deep - 1" to 4.5" Cut Height | ✓ | ✓ | ~ | |
| TIRES - 13" Radial Front Tires | ~ | ~ | ~ | ~ | | 4" Deep - 1" to 4.5" Cut Height | | | | ✓ |
| 13" Bias Ply Front Tires | | | | | ✓ | | | | | |
| 24" Radial Drive Tires | ~ | ~ | ~ | ~ | ✓ | TIRES - 13" Bias Ply Front Tires | ~ | ✓ | ~ | ✓ |
| | | | | | | 22" Radial Drive Tires | ✓ | | | |
| PARKER DRIVE - HTG 16cc | ~ | | | | | 22" Carlisle Turf Armor Bias Ply Drive Tires | | ✓ | ~ | |
| НТЈ 12сс | | ~ | | ~ | | 20" Carlisle Turf Armor Bias Ply Drive Tires | | | | ✓ |
| HTE 10cc | | | ~ | | ✓ | | | | | |
| | | | | | | PARKER DRIVE - HTE 10cc | ~ | | | |
| 2" REAR RECEIVER HITCH | ~ | ~ | ~ | ~ | ✓ | | | | | |
| | | | | | | TUFF TORQ - 450 | | ✓ | | |
| ON-THE-GO HEIGHT ADJUSTMENT DIAL | ~ | ~ | ~ | ~ | ✓ | 400 | | | ✓ | |
| | | | | | | 300 | | | | ~ |
| FOOT OPERATED W/ SHOCK ASSIST DECK LIFT | ~ | ~ | ~ | ~ | ✓ | | | | | |
| | | | | | | ON-THE-GO HEIGHT ADJUSTMENT DIAL | ~ | ✓ | ~ | ~ |
| FOOT OPERATED PARKING BRAKE | ~ | ~ | ~ | ~ | ✓ | | | | | |
| | | | | | | FOOT OPERATED W/ SHOCK ASSIST DECK LIFT | ~ | ~ | ~ | ~ |
| | | | | | | *Not Standard on 42" RZ-C | | | | |
| | | | | | | FOOT OPERATED PARKING BRAKE | ~ | ~ | ~ | ✓ |

Unit, Engine, Deck, Hydraulic Drive & Control Panel Warranty Available. See dealer or SpartanMowers.com for warranty details.

Unit, Engine, Deck, Hydraulic Drive & Control Panel Warranty Available. See dealer or SpartanMowers.com for warranty details.

Friends, If you've known me very long, you've probably heard me say that I've had an obsession about mowers ever since I was a small boy. While my friends were hanging posters of super heroes, I was cutting out pictures of mowers from magazines. I didn't know at the time that this obsession would turn into a life long journey. Researching, testing, building...a labor of love...yes, I do mean love, turned into reality. Ever since we first launched the Spartan Mower, I began dreaming about creating a standon unit with the strength and durability that Spartan is known for, along with the ease, comfort and quality to make the landscaper's job that much easier. This journey has been long and definitely not been easy. But, after countless hours of hard work, by an amazing team, I am proud to introduce to you what I am calling the "King of the Grass". The industries newest stand-on mower! It's in my DNA to create the next best thing, the endless pursuit of perfection. So, we hit the road and talked to landscapers, the men and women who are hard at it every day, and asked them what would make their job easier. Quick step on and step off platform. Done. Easier access to raising and lowering the deck. Check. Sleek stress pad design option that offers comfort on the neck and shoulders. Yes! When you test drive the new KG or King of the Grass, you'll see just how simple it is to use. Plus, we've designed a seat option that you can install or remove in just 30 seconds. It will be the first accessory you'll want to add on! For those lawn professionals who have full days of mowing, it will make all the difference in the world. It truly is the smoothest standon / sit-on combination mower on the planet. It's designed with 8 different adjustable settings for weight and comfort angles. You'll also love the "Dymetrol" pad designed for your knees to be

SIPALKITANI.

My wife Becky and I, along with our amazing employees are so excited about this new line of mowers. It's been over 20 years in the making, but for me, it's a dream come true.

my word for it. It really is the next best thing!

supported while you lean into it. I really could go on and on, but you need to test drive one for yourself. Don't just take

It just keeps getting better!

ROBERT FOSTER

KING OF THE GRASS FEATURES

MAn operator's platform with four (4) progressive bushings - allowing for 100-300 lb operator comfort.

Smoother Parker integrated hydros.

#Front radial castor tires - providing smoother, faster, controllable operation.

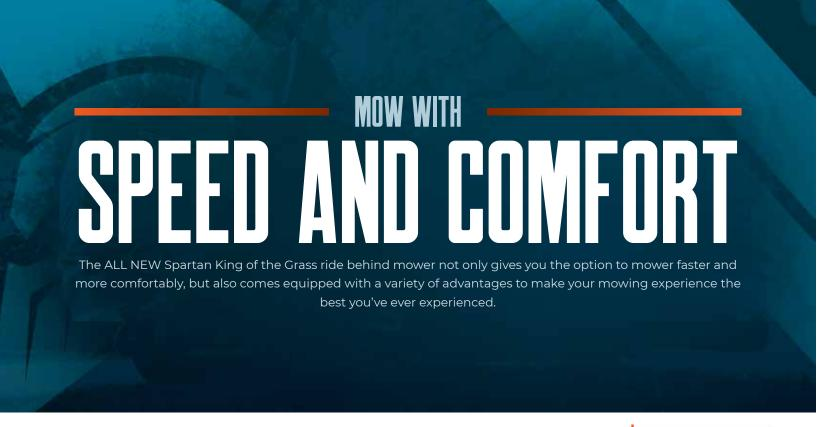
Wide radial tires with Spartan's exclusive tread design - softening the ride while producing superior traction.

A DREAM BECOMES

INTERIOR

18,500 feet per minute blade tip speed, and unique baffling to allow for a pristine cut.

Four (4) adjustable shocks with dual independent front suspension forks. *Upgrade Optional



PARKER HYDROS

Parker hydros are gear free and are smoother and more responsive for both standard and sit down operator locations.





VANGUARD® BIG BLOCK

37 hp fuel injected Vanguard Big Block for maximum power.

24" RADIAL DRIVE TIRES

Radial drive tires ride smoother and provide better traction for the ultimate in maneuverability Tread design is a Spartan exclusive!





PROGRESSIVE SUSPENSION PLATFORM

Platform has 4 progressive suspension components that provide a soft ride automatically for riders 100-300 lbs.

QUICK CHANGE SEAT

User can recline with knees against the angled bolster - seat has 6 inches of travel and is adjustable 4 ways for comfort and control. Can be installed or removed in less than 60 seconds. *Optional Upgrade on **ALL** Models



*All Advantages Listed Apply to 2021 Models

DECK LIFT PEDAL

Quickly press the pedal underneath your right foot to lift the deck for transport or to change cut height.





MAGNETIC PIN

Drop the magnetic pin into a cut position height from 4.5" to 1.5" to assist in mower transportation or to help you get the perfect grass cut height.

SOFT CONTROLS

Soft controls have optional arm rest for added forward and reverse comfort.





ADJUSTABLE REFERENCE BAR FOR FORWARD SPEED

Adjustable reference bar has two positions for medium or faster speed control, making it easier for you to adjust speed on the fly.

ANGLED BODY REST

Body rest is angled forward and bolstered for comfort while standing.

Operator can stand or bend at the knees and sit back and relax and continue mowing.





KEY DAI

Key pad can accept 4 digit code or only one push to unlock, reads RPM, safety switch operation, job timer, oil change reminders, etc.

DUAL 6 GALLON TANKS

Dual 6 gal tanks (12 gal total) provide fuel for all day use and come with a built-in cup holder.





XTREME TURF FLOW DECK

Xtreme Turf Flow (XTF) mowing deck options of 54" or 61" provide maximum cutting performance.

SPARTAN MOWERS // 44



PROTECTIVE SIDE DECK TRIM

Strip on trim side of deck helps prevent scraping trees, marking foundations, etc.

ADJUSTABLE FRONT SHOCKS

Multi adjustable front shock provides more up and down travel. *Optional Upgrade on **ALL** Models





ALUMINUM WHEELS

Aluminum wheels add both strength and a sleek look to rear tires on top four models. *Standard on KG-XD Only

DESIGNED FOR ALL DAY RIDE

Test drive to feel the difference the King of the Grass offers when it comes to comfort. There should be no compromise. Easy access off and on, bolstered knee pad and handle design was created with the all-day rider in mind.





U.S.A.

Did you know that we are manufactured in the U.S.A.? Made with American steel, engines, hydro drives, custom seats, control panel, idler, pullies... the list goes on.

FULL BEAM LED LIGHTS

Full beam LED lights for dusk or early morning loading are controlled by one button on key pad. *Standard on KG-XD





PARKING BRAKE

Parking brake by a handle on left side controls 4 expanding brake shoes on both rear wheels.

FUSION WELDED FRAME

Fusion bonded frame is beefed up in all the right places and ready for work.



*All Advantages Listed Apply to 2021 Models



| | KG-XD | KG-Pro |
|--|----------|----------|
| LENGTH - 72" and 84" with Seat | ~ | ~ |
| | | |
| HEIGHT - 47" | ~ | ~ |
| | | |
| DECK WIDTH - 55.5" CUT WIDTH - 54" 62.5" 61" | * | * |
| 02.5 | • | • |
| FUEL CAPACITY - 12 gal | ~ | ~ |
| | | |
| FORWARD TOP SPEED - 11 mph | ~ | |
| 9 mph | | ~ |
| | | |
| DECK DEPTH - 6" Deep - 1.5" to 4.5" Cut Height | ~ | ~ |
| TIRES - 24" Radial Drive Tires on Back Aluminum Wheels | ~ | N/A |
| 24" Radial Drive Tires on Back Steel Wheels | N/A | ~ |
| 13" Radials on Front Shock Wheels | Opt. | Opt. |
| 13" Radials on Front Solid Forks | ~ | ~ |
| ANNEL ADDUCTA DI E CUEDENCION CEAT | | |
| MULTI ADJUSTABLE SUSPENSION SEAT | Opt. | Opt. |
| LEFT HAND BRAKE WITH REAR BRAKE SHOES | ~ | ~ |
| RIGHT FOOT SHOCK ASSISTED MONO-LIFT | ~ | ~ |
| | | |
| ARM RESTS ON SPEED CONTROLS | Opt | Opt |
| | | |
| STEEL ENGINE BRUSH GUARD | ~ | ~ |
| FULL BEAM LED LIGHT | | Cont |
| FULL BEAM LED LIGHT | ~ | Opt |
| BOTH SPRING & SHOCK ON MOWER IDLER | ~ | ~ |
| | | |
| 3 DEBRIS FANS ON MOWER SPINDLES 61" | ~ | Opt |
| 1 DEBRIS FAN ON CENTER SPINDLE ONLY 54" | ~ | Opt |

Unit, Engine, Deck, Hydraulic Drive & Control Panel Warranty Available. See dealer or SpartanMowers.com for warranty details.

45 // SPARTAN MOWERS SPARTAN MOWERS // 46 SPARTANMOWERS.COM SPARTANMOWERS.COM

KING OF THE GRASS

PARKER HTJ 12CC & HTE 10CC

Transmissions

A MINUTE SAVED IS A DOLLAR EARNED

King of the Grass combines all the best features of a zero-turn with a stand-on unit to work better, faster, smoother, and is more comfortable with its sit-behind seat. Just lean back against the seat with your feet on the "soft-ride" platform, and place your knees against the "Dymetrol®" angled bolster. We believe, as do many who have test driven one our prototypes, it is even more comfortable than a sit-down Z!

STANDARD KG ADVANTAGES

// 100-300 lb Operator Platform

// Multi-Function Key Pad with Soft Start

// Throttle Next to Parking Brake

// Magnetic Pin Height Adjustment

Front & Rear Tie Down Locations

#Lean In Bolster at Optimum Angle #5%" Thick on Leading Edge of 7 Gauge Deck

// Solid Anti-Scalp Wheels on Deck

#4 Ag Bearings on Mower Spindle

// Rubber Anti-Scrape Mower Chute

#Full Beam LED Light *KG-XD Only

| MODEL | ENGINE | DECK SIZE | HORSEPOWER |
|--------|-------------------------------|-----------|------------|
| KG-XD | Vanguard® Big Block EFI 993cc | 54" | 37 hp |
| KG-XD | Vanguard® Big Block EFI 993cc | 61" | 37 hp |
| KG-XD | Kawasaki FX801V 852cc | 54" | 25.5 hp |
| KG-XD | Kawasaki FX801V 852cc | 61" | 25.5 hp |
| KG-Pro | Kawasaki FT730V 726cc | 54" | 24 hp |
| KG-Pro | Kawasaki FT730V 726cc | 61" | 24 hp |



CONTROL PANEL

Has soft start PTD switch and diagnostics such as RPM, oil change, job timer and more.



QUICK CHANGE SEAT

Seat easily changed out in less than a minute but provides hours of comfort.



HYDRAULIC DRIVE 12CC & 10CC

Keep your ride smooth and trouble-free with Parker all Hyraulic drives (no gear reduction and up to 25% more efficient than gear reduction hydros). Who doesn't love being more efficient?



All Spartan Mowers are equipped with multiple unique advantages. These are just a few available on this mower. See pages 43-45 to learn more



VANGUARD® BIG BLOCK EFI 37 HP

Vanguard Electronic Fuel Injection technology uses Engine Control Module which means improved starting at all temperatures, smooth performance at all elevations, quick load acceptance and reduced fuel consumption.



KAWASAKI FX801V 25.5 HP

The FX801V engine delivers serious power when there's serious work to be done. Expect major strength from this top-of-the-line V-twin 4-cycle vertical shaft engine featuring cast-iron cylinder liners, a metal engine cover, and heavy duty shift-type starter.



KAWASAKI FT730V 24 HP

Kawasaki FT Series engines are designed to make light work of the heaviest loads. Summon the power with 39.7 pounds of torque, and the response is instant. Put grass and debris in its place with the all new Vortical air filtration system.

Lifetime Warranty on Leading Edge of Deck. *See dealer for complete warranty details.





CHROME TIP EXHAUST

415-0054-00

Upgrade Available On: All Models



SPARTAN STRIPER KIT

493-0038-00

Upgrade Available On RT and SRT Models



TECSPAK® KIT 493-0011-00

Upgrade Available On: All Models



SPARTAN SPRAYER TRAY

493-0027-00

Upgrade Available On: RT and SRT Models



SPARTAN CANOPY ASSEMBLY

493-0028-00

Upgrade Available On: All Models w/ ROPS



SPARTAN MOWER COVER

493-0030-00 | 493-0031-00

Upgrade Available On: All 54" and 61" Models | All 72" Models



EXTENSION

439-0097-00

All Models

Upgrade Available On:

Upgrade Available On:

All Models

DECK HEIGHT FOOT PEDAL REAR ANTI-SCALP WHEEL **ASSEMBLY KIT**

493-0037-00

Upgrade Available On: All Models



SPOILER KIT 493-0109-00 | 493-0110-00

Upgrade Available On: RT and SRT Models | RZ Models



SNOW BLADE

Upgrade Available On: RT and SRT Models


793-1120-00



FRONT SUSPENSION FORK WITH FENDER SET

493-0069-00

Upgrade Available On: All Models



RZ SEAT SHOCK SYSTEM

Upgrade Available On: RZ Models

493-0070-00



SPARTAN SHIELD

493-0026-00 | 493-0034-00

Upgrade Available On: RT and SRT Models | RZ Models



MANUAL SPARTAN SHIELD

RT and SRT Models | RZ Models

490-0106-00 | 490-0105-00 Upgrade Available On:



SPARTAN QUICK SHIELD 493-0055-00 | 493-0056-00

Upgrade Available On: RT and SRT Models | RZ Models



FRONT NYLON BUMPER

429-0003-00

Upgrade Available On: All Models



REAR NYLON BUMPER

429-0004-00

Upgrade Available On: RT and SRT Models



OPERATOR ASSIST HANDLE

Upgrade Available On:

493-0039-00

All Models



SPLIT BEAM LED LIGHTS 486-0052-00

423-0002-00

Upgrade Available On: All RT, SRT, and KG Models



REAR TWEELS

422-0054-00

Upgrade Available On: All RT, SRT, and KG Models



STRESS PAD KIT 493-0008-00

Upgrade Available On: All Models



Upgrade Available On: All Models



FULL SUSPENSION SEAT 471-0015-00

Upgrade Available On: All Models



MULCH BAFFLING KIT (RT/SRT) 493-0033-00 | 493-0032-00

Upgrade Available On: RT and SRT 54" | RT and SRT 61"



MULCH BAFFLING KIT (RZ) 493-0019-00 | 493-0063-00 | 493-0062-00

Upgrade Available On: RZ 48" | RZ 54" | RZ 61"



NO FLAT FRONT TIRE

422-0023-00

Upgrade Available On: All Models



RZ RECEIVER HITCH BRACKET

439-0303-03

RZ Models

Upgrade Available On:



FRONT TUBE HITCH 493-0041-KT

Upgrade Available On: RT and SRT Models



SIDE MOUNT RECEIVER JACK ASSEMBLY KIT

493-0044-KT

Upgrade Available On: All Models



RT/SRT BASKET ASSEMBLY

493-0078-00

Upgrade Available On: All RT and SRT Models





Get More Done with 40 V LITHIUM ION POWERED

POWER EQUIPMENT



cutting down trees, these tools not only get your yard looking good but pack quite a punch. By being battery powered, you'll save money on gas and be able to quickly switch between tools to make yard work affordable and fast. Learn more at

SPARTANMOWERS.COM/POWEREQUIPMENT

18" LAWN MOWER

Give your grass the clean cut it deserves with 40 V electric mower.

HEDGE TRIMMER

Whether you have a quick tidy up job or you need to tame some wild hedges, Spartan's Hedge Trimmer is built for the job.





CHAINSAW

It may be lightweight and compact, but this high powered chainsaw offers premium performance for small acreage properties or around the house use.

BLOWER

Your back will thank you for investing in this lightweight blower as you use hang up your rake to work smarter not harder. The 40 V lithium battery makes tackling jobs a breeze.





STRING TRIMMER

Get your work done quicker with the Spartan Mowers line trimmer.

This compact unit packs power you will be proud of.

SPARTANMOWERS.COM/POWEREQUIPMENT



Learn More At SPARTANMOWERS.COM

SPARTANMOWERS.COM